

2024 College Report



Congratulations on all your accomplishments thus far. Your dedication and hard work have put you on the path to attend one of South Carolina's finest institutions.



We understand that the college application process can feel daunting, so the Meeting Street Scholarship Fund team has created this guide to help you navigate your options. Our goal is to help you compare colleges and discover the perfect fit for your future.

At the Meeting Street Scholarship Fund, our mission is to help South Carolina students reach their academic aspirations and ensure that all of our recipients find schools where they can thrive.





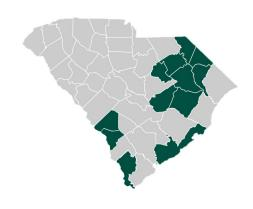


Mission

The Meeting Street Scholarship Fund seeks to expand college access for high-achieving high school graduates with demonstrated financial need.

High school students who meet our straightforward criteria are eligible to receive up to \$40,000 to earn a degree from some of our state's best colleges and universities.

Eligible Counties



Allendale Barnwell Charleston Clarendon Darlington Dillon Florence
Jasper
Lee
Marion
Marlboro
Williamsburg

Criteria



Reside in one of 12 eligible counties



Graduate from a public high school



Earn SC LIFE Scholarship



Complete FAFSA 8 receive Pell Grant



Attend an eligible in-state college





The Meeting Street Scholarship provides up to \$5,000 per semester for up to four years.

As a "last-dollar" scholarship, we build upon federal, state, institutional and other scholarships and grants to close the funding gap on direct billable costs.

Scholarship covers these expenses:









Tuition

Fees

Housing

Food

Scholarship does not cover these expenses*:









Books

Transportation

Supplies

Personal Expenses

*Work study programs, part-time employment & federal student loans can help with these costs.

Example Calculation

(+) Eligible Expenses

| (+) Tuition | \$6,000 |
|-------------|---------------------------------------|
| ` ' | · · · · · · · · · · · · · · · · · · · |

(+) Fees \$2,000

(+) Housing \$3,000

(+) Food \$2,000

Total Eligible Expenses \$13,000

(-) LIFE Scholarship (\$2,500)

(-) Federal Pell Grant (\$3,000)

(-) Scholarships/Grants (\$2,000)

Out-of-Pocket Cost \$5,500

Meeting Street Scholarship (\$5,000)

Remaining Costs \$500





To qualify for the Scholarship, you must enroll at an eligible in-state institution with a six-year graduation rate higher than 50 percent. Students who attend these colleges and universities are more likely to graduate in six years. This report features in-depth profiles on each of these 17 exceptional schools.





































Graduation Rates

Graduation rates represent the percentage of students who complete their degree program within six-years. This key metric is an indicator of the quality of a school's academic programs and student support structures. Generally, a higher graduation rate shows that a school is committed to helping students attain their educational goals.

Our list of eligible institutions have an average six-year graduation rate of 65% while the ineligible institutions have an average graduation rate of 37%.





College Selectivity

Acceptance rates are another valuable data point to consider during the application process. These rates are an indicator of the competitiveness of a school's admission process. A lower rate suggests that a school is more selective and might uphold higher academic expectations.

On average, our eligible institutions have an acceptance rate of 67%, while the ineligible institutions' average acceptance rate is 79%.





Among the 17 fantastic colleges eligible for the Meeting Street Scholarship, we are highlighting the five institutions where most recipients enroll: University of South Carolina – Columbia, Clemson University, College of Charleston, Claflin University and Winthrop University. Each of these schools consistently demonstrates a commitment to student success and an administration that goes the extra mile for its students.

| Institution | Total Number of Meeting Street Scholarship Recipients* |
|---|--|
| University of South Carolina – Columbia | 208 |
| Clemson University | 124 |
| College of Charleston | 77 |
| Claflin University | 47 |
| Winthrop University | 45 |

^{*} As of Fall 2023







USC - Columbia



208

Meeting Street Scholarship Recipients



41%

Scholarship Recipients Have Eligible Expenses Fully Covered

Program Highlight

As the largest university in the state, USC – Columbia offers students ample opportunities to find community and pursue their interests in more than 500 student-run clubs and organizations.

Student Perspective

There's a rich culture on campus - the pride that comes with saying you go to USC is amazing. There's always events going on and everyone is always welcoming.

The Meeting Street Scholarship Fund has taken a massive weight off my family's shoulders.



Evelyn Esquivel

Class of '26, Meeting Street Scholarship recipient



USC - Columbia



The University of South Carolina – Columbia is the largest public college in the state. The urban campus is spread across 359 acres in downtown Columbia and is near the State House and state Supreme Court. It's recognized as a leader in first-year experience among students in public universities.

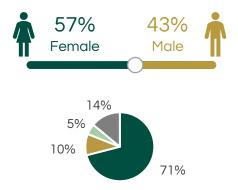
Largest eligible school

Undergraduates
26,864

20,00

Student: Faculty Ratio

18:1



- WhiteHispanic / Latino
- AfricanAmericanOther

| Athletics | DI |
|--------------|----------|
| Greek Life | ~ |
| Clubs/Orgs | 599 |
| Study Abroad | ~ |



78% Six-year Graduation Rate



70% Six-year Pell Recipient Graduation Rate



69%
Freshmen Retain
LIFE Scholarships

Leading Programs



Finance



Health Professions



Marketing

• 0 •

41%

Scholarship Recipients Have Eligible Expenses Fully Covered

Average Semester Bill

| (+) Tuition & Fees | \$8,400 |
|--------------------------------|-----------|
| (+) Housing & Food | \$7,100 |
| (-) Scholarships/Grants | (\$9,100) |
| (-) Meeting Street Scholarship | (\$3,900) |
| Average Out-of-Pocket Cost | \$2,500 |











124

Meeting Street Scholarship Recipients



100%

Scholarship Recipients Have Eligible Expenses Fully Covered

The Meeting Street Pledge

Clemson has generously committed to ensuring all Meeting Street Scholarship recipients will pay nothing to attend Clemson by covering any remaining costs.

Student Perspective

What makes Clemson special is its emphasis on community. Clemson does a fantastic job of accommodating every student's academic needs.

The Meeting Street Scholarship Fund allows my dream to become a reality - regardless of budget.



Rani Hameid

Class of '26, Meeting Street Scholarship recipient



Clemson University



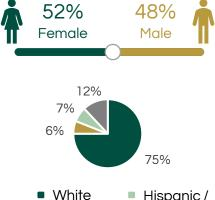
Clemson University is one of the state's most selective public institutions, and it's also one of the largest. The 1,400-acre rural campus is in Clemson, which is a college town in the foothills of the Blue Ridge Mountains about 30 miles west of Greenville. It's one of the most productive public research universities in the country.





Student: Faculty Ratio

16:1



African

Hispanic / Latino

| Athletics | D1 |
|--------------|----------|
| Greek Life | / |
| Clubs/Orgs | 638 |
| Study Abroad | ~ |



85% Six-year **Graduation Rate**



75% Six-year Pell Recipient **Graduation Rate**



American • Other

69% Freshmen Retain LIFE Scholarships

Leading Programs



Business



Engineering



Biological Sciences

100%

Scholarship Recipients Have Eligible Expenses **Fully Covered**

Average Semester Bill

(+) Tuition & Fees

(+) Housing & Food

(-) Scholarships/Grants

(-) Meeting Street Scholarship

(-) Meeting Street Pledge

(\$1,400)

(\$3,800)

(\$10,000)

\$8,700

\$6,500

Average Out-of-Pocket Cost



\$0





77

Meeting Street Scholarship Recipients



67%

Scholarship Recipients Have Eligible Expenses Fully Covered

Program Highlight

CofC's SPECTRA program allows incoming freshmen from underrepresented backgrounds to get a jump start on their college experience during the summer after high school graduation.

Student Perspective

The people, experiences, and memories you make at CofC will last a lifetime. It guarantees a tremendous amount of support to its students.

Having the Meeting Street Scholarship Fund by my side made this journey so much easier and allowed me to keep my dreams in focus.



Alexis Pinckney

Class of '23, Meeting Street Scholarship alumna



College of Charleston



College of Charleston is the 13th oldest institution of higher education in the country. The urban campus is in the center of downtown historic Charleston. The school touts its "small-college feel blended with the advantages and diversity of a mid-sized, urban university."



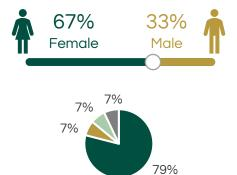
Undergraduates

9,967



Student: Faculty Ratio

16:1



- White
- Hispanic / Latino
- African America
 - American Other

| Athletics | DI |
|--------------|----------|
| Greek Life | \ |
| Clubs/Orgs | 290 |
| Study Abroad | ~ |



65% Six-year Graduation Rate



62% Six-year Pell Recipient Graduation Rate



56%
Freshmen Retain
LIFE Scholarships

Leading Programs



Business Administration



Communications



Biology

• 0 0

67%

Scholarship Recipients Have Eligible Expenses Fully Covered

Average Semester Bill

| (+) Tuition & Fees | \$6,800 |
|--------------------------------|-----------|
| (+) Housing & Food | \$6,500 |
| (-) Scholarships/Grants | (\$8,800) |
| (-) Meeting Street Scholarship | (\$3,200) |
| | |

Average Out-of-Pocket Cost



\$1,300





47

Meeting Street Scholarship Recipients



80%

Scholarship Recipients Have Eligible Expenses Fully Covered

Program Highlight

As a HBCU, Claflin has a rich cultural heritage and strong sense of community, fostering an environment that celebrates and honors African American history and culture.

Student Perspective

Claflin is truly special because of its emphasis on making sure their students are cared for. They always push us toward success and foster our growth.

The Meeting Street Scholarship Fund has been such a relief to my family. The Scholarship Team is incredibly engaged in providing support and assistance.



Kyra Freeman

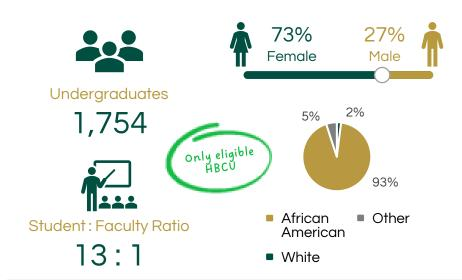
Class of '26, Meeting Street Scholarship recipient



Claflin University



Claflin University is the oldest historically Black university in South Carolina. It's ranked among the top 10 HBCUs in the country, and the university is committed to inclusion and innovation. The university is in Orangeburg, which is about 40 miles south of Columbia. Claflin students, faculty and staff come from 43 countries.



| Athletics | D2 |
|--------------|----------|
| Greek Life | ~ |
| Clubs/Orgs | 71 |
| Study Abroad | ~ |



50% Six-year Graduation Rate



47% Six-year Pell Recipient Graduation Rate



56%
Freshmen Retain
LIFE Scholarships

Leading Programs



Psychology



Biology



Criminal Justice

80%

Scholarship Recipients Have Eligible Expenses Fully Covered

Average Semester Bill

(+) Tuition & Fees \$8,900

(+) Housing & Food \$5,300

(-) Scholarships/Grants (\$10,400)

(-) Meeting Street Scholarship (\$3,800)

Average Out-of-Pocket Cost

\$0









Winthrop University



45

Meeting Street Scholarship Recipients



29%

Scholarship Recipients Have Eligible Expenses Fully Covered

Program Highlight

Winthrop's Academic Success
Center serves students through a
variety of personalized programs
and services including peer
tutoring, academic coaching
and more.

Student Perspective

If there's an event that you think would be fun, Winthrop is already making it happen. Winthrop truly allows me to be myself.

Without the Meeting Street Scholarship Fund, I wouldn't be where I am today. It has given me the opportunity to focus on my success.



Kayla Dorsey

Class of '26, Meeting Street Scholarship recipient



Winthrop University



Winthrop University is the sixth largest in South Carolina. The 100-acre suburban campus is in Rock Hill, just southwest of Charlotte. The school strives to be a transformational institution providing an excellent and affordable education within a vibrant and inclusive community.



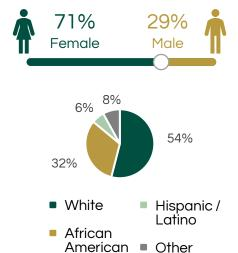
Undergraduates

3,973



Student: Faculty Ratio

12:1



| | Athletics | D1 |
|------|--------------|----------|
| | Greek Life | ~ |
| | Clubs/Orgs | 80 |
| (\$) | Study Abroad | ~ |



61% Six-year Graduation Rate



53% Six-year Pell Recipient Graduation Rate



57%
Freshmen Retain
LIFE Scholarships

Leading Programs



Business Administration



Biology



Teaching

• 0 •

29%

Scholarship Recipients Have Eligible Expenses Fully Covered

Average Semester Bill

(+) Tuition & Fees\$8,400(+) Housing & Food\$5,500(-) Scholarships/Grants(\$8,800)(-) Meeting Street Scholarship(\$4,500)

Average Out-of-Pocket Cost



\$600

Anderson University



Anderson University is the state's largest private Christian university. The urban campus is in Anderson, about 40 miles southwest of Greenville. It is affiliated with the South Carolina Baptist Convention, and every graduate must complete two religion courses.



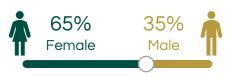
Undergraduates

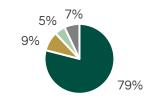
3,157



Student: Faculty Ratio

16:1





- White
- Hispanic / Latino
- African America
 - American Other

| Athletics | D2 |
|--------------|----------|
| Greek Life | X |
| Clubs/Orgs | 51 |
| Study Abroad | / |



60% Six-year Graduation Rate



51% Six-year Pell Recipient Graduation Rate



72%
Freshmen Retain
LIFE Scholarships

Leading Programs



Nursing



Teaching



Business Administration

Average Semester Bill



- (+) Tuition & Fees
- (+) Tullion 0 1 663
- (+) Housing & Food
- (-) Scholarships/Grants
- (-) Meeting Street Scholarship

Total Before Aid & MSSF

Insufficient Data

\$6,000

\$16,900

\$22,900



ACADEMICS

Bob Jones University



Bob Jones University is a private evangelical university in Greenville. The university has multiple religious expectations for student life, such as complete abstinence from alcohol, conservative business casual class attire, and no physical contact between unmarried men and women.



Undergraduates

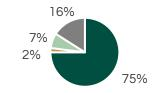
2,705



Student: Faculty Ratio

12:1





White

Hispanic / Latino

African American • Other

| Athletics | D3 |
|--------------|----|
| Greek Life | X |
| Clubs/Orgs | 43 |
| Study Abroad | |



69% Six-year **Graduation Rate**



61% Six-year Pell Recipient **Graduation Rate**



70% Freshmen Retain LIFE Scholarships

Leading Programs



Business Administration



Teaching



Nursing

Insufficient Data Fewer than 5 Meeting Street Scholarship Recipients have chosen Bob Jones.

Average Semester Bill

(+) Tuition & Fees

(+) Housing & Food

(-) Scholarships/Grants

(-) Meeting Street Scholarship

Total Before Aid & MSSF

\$11,600

\$5,000



\$16,600



The Citadel



The Citadel is the state's only public military college, and its students are called cadets. All cadets live on the downtown Charleston campus and are required to participate in ROTC. About one-third of students go on to serve in the armed services.



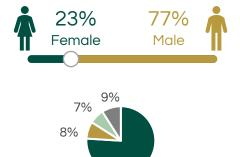
Undergraduates

2,718



Student: Faculty Ratio

11:1



- White
- Hispanic / Latino

76%

AfricanAmericanOther

| Athletics | Dl |
|--------------|-----|
| Greek Life | X |
| Clubs/Orgs | 100 |
| Study Abroad | / |

THE PARTY OF THE P



70% Six-year Graduation Rate



65% Six-year Pell Recipient Graduation Rate



49%
Freshmen Retain
LIFE Scholarships

Leading Programs



Business Administration



Mechanical Engineering



Criminal Justice

• 0 •

33%

Scholarship Recipients Have Eligible Expenses Fully Covered

Average Semester Bill

| (+) Tuition & Fees | \$9,400 |
|--------------------------------|-----------|
| (+) Housing & Food | \$4,900 |
| (-) Scholarships/Grants | (\$7,900) |
| (-) Meeting Street Scholarship | (\$4,300) |
| Average Out-of-Pocket Cost | \$2,100 |



Columbia College



Columbia College was one of the country's oldest women's colleges before it welcomed its first coeducational class in fall 2020. The small private liberal arts college is near downtown Columbia, and it is affiliated with the United Methodist Church.



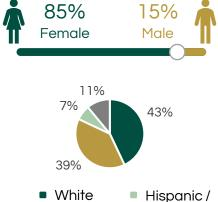
Undergraduates

1,065



Student: Faculty Ratio

11:1



Latino

African
American

Other

| Athletics | NAIA* |
|--------------|----------|
| Greek Life | \ |
| Clubs/Orgs | 42 |
| Study Abroad | / |

*National Association of Intercollegiate Athletics



55% Six-year Graduation Rate



54% Six-year Pell Recipient Graduation Rate



60%
Freshmen Retain
LIFE Scholarships

Leading Programs



Criminal Justice



Teaching



Homeland Security

Insufficient Data Fewer than 5 Meeting Street Scholarship Recipients have chosen Columbia.

Average Semester Bill

(+) Tuition & Fees

(+) rumon o rees

(-) Scholarships/Grants

(+) Housing & Food

(-) Meeting Street Scholarship

Total Before Aid & MSSF

Insufficient Data

\$4,300

\$10,700

\$15,000



Columbia International University



CIU is a multidenominational, Christian university in Columbia that provides the opportunity to pursue higher learning and a deeper faith. As a Christ-centered community, CIU is committed to equipping each graduate for a life of purpose, leadership and worldwide impact.



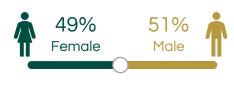
Undergraduates

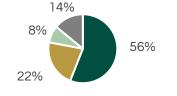
505



Student: Faculty Ratio

16:1





White

Hispanic / Latino

African American • Other

| Athletics | NAIA* |
|--------------|----------|
| Greek Life | X |
| Clubs/Orgs | 16 |
| Study Abroad | / |

*National Association of Intercollegiate Athletics



68% Six-year **Graduation Rate**



54% Six-year Pell Recipient **Graduation Rate**



70% Freshmen Retain LIFE Scholarships

Leading Programs



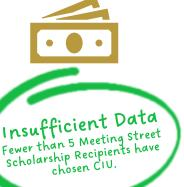
Biblical Studies



Business Administration



Psychology



Average Semester Bill

(+) Tuition & Fees

(+) Housing & Food

(-) Scholarships/Grants

(-) Meeting Street Scholarship

Total Before Aid & MSSF

\$14,000

\$6,000



\$20,000



Converse University



Converse, a private doctoral university in Spartanburg, was founded with the mission to educate students to see clearly, decide wisely and act justly. Converse offers a distinctive undergraduate education and innovative programs for graduate study.



Undergraduates

859



Student: Faculty Ratio

9:1

| 73% Female | 27% Male |
|-------------------------|---|
| 14% 8% 12% | 66% |
| White | Hispanic / Latino |

American • Other

African

| () | Athletics | D2 |
|------------------|--------------|----------|
| | Greek Life | X |
| | Clubs/Orgs | 30 |
| | Study Abroad | / |



57% Six-year Graduation Rate



55% Six-year Pell Recipient Graduation Rate



59%
Freshmen Retain
LIFE Scholarships

Leading Programs



Business Administration



Biology



Teaching

• 0 •

25%

Scholarship Recipients Have Eligible Expenses Fully Covered

Average Semester Bill

| (+) Tuition & Fees | \$11,700 |
|--------------------------------|------------|
| (+) Housing & Food | \$6,700 |
| (-) Scholarships/Grants | (\$12,200) |
| (-) Meeting Street Scholarship | (\$5,000) |
| | |

Average Out-of-Pocket Cost



\$1,200

Furman University



Furman University is the oldest private higher education institution in South Carolina. A 40-acre lake is a highlight of its 750-acre campus in a wooded area of Greenville. Furman University surpasses the national average in Gallup's "Big Six," which means alumni are more likely to be engaged at work and thriving in wellbeing.



Undergraduates

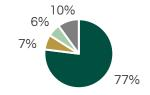
2,307



Student: Faculty Ratio

9:1





White

Hispanic / Latino

AfricanAmericanOther

| Athletics | D1 |
|--------------|----------|
| Greek Life | \ |
| Clubs/Orgs | 167 |
| Study Abroad | ~ |



85% Six-year Graduation Rate



79% Six-year Pell Recipient Graduation Rate



53%
Freshmen Retain
LIFE Scholarships

Leading Programs



Communications



Health Professions



Political Science

80%

Scholarship Recipients Have Eligible Expenses Fully Covered

Average Semester Bill

(+) Tuition & Fees\$29,200(+) Housing & Food\$7,400(-) Scholarships/Grants(\$32,000)(-) Meeting Street Scholarship(\$3,300)

Average Out-of-Pocket Cost



\$1,300

Newberry College



Newberry College is a private liberal arts college affiliated with the Lutheran church and guided by educational principles from the Lutheran tradition: faith and reason, freedom and responsibility, diversity and inclusivity, and personal and public vocation. The school is in Newberry, which is 40 miles northwest of Columbia.



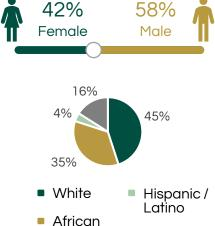
Undergraduates

1,237



Student: Faculty Ratio

13:1



| White | Hispanic Latino |
|----------|--------------------|
| African | Luillo |
| American | Other |

| | Athletics | D2 |
|-----|--------------|----------|
| | Greek Life | ~ |
| No. | Clubs/Orgs | 50 |
| | Study Abroad | ~ |



54% Six-year **Graduation Rate**



57% Six-year Pell Recipient **Graduation Rate**



61% Freshmen Retain LIFE Scholarships

Leading Programs



Business Administration



Physical Education



Nursing

25%

Scholarship Recipients Have Eligible Expenses **Fully Covered**

Average Semester Bill

(+) Tuition & Fees \$15,200

(+) Housing & Food \$6,500

(-) Scholarships/Grants (\$17,000)

(\$4,500)(-) Meeting Street Scholarship

Average Out-of-Pocket Cost \$200



North Greenville University



North Greenville University is a private university affiliated with and committed to the South Carolina Baptist Convention. The school is in Tigerville, which is about 20 miles north of Greenville. North Greenville University strives to offer quality education in a biblically sound, Christ-centered environment.



Undergraduates

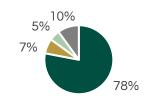
1,982



Student: Faculty Ratio

11:1





- White
- Hispanic / Latino
- African America
 - American Other

| Athletics | D2 |
|--------------|----------|
| Greek Life | X |
| Clubs/Orgs | 26 |
| Study Abroad | / |



54% Six-year Graduation Rate



51% Six-year Pell Recipient Graduation Rate



67%
Freshmen Retain
LIFE Scholarships

Leading Programs



Business Administration



Liberal Arts



Teaching

Insufficient Data Fewer than 5 Meeting Street Scholarship Recipients have chosen NGU.

Average Semester Bill

(+) Tuition & Fees

(1) 1 411101101101

(+) Housing & Food(-) Scholarships/Grants

(-) Meeting Street Scholarship

Total Before Aid & MSSF

Insufficient Data

\$5,700

\$12,400

\$18,100



Presbyterian College



Presbyterian College is a private liberal arts university in Clinton. The school was established as an outgrowth of its founder's desire for orphaned children to have a place to continue their education. The school's undergraduates all participate either in an internship, research or a study abroad program.



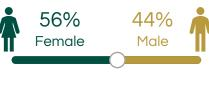
Undergraduates

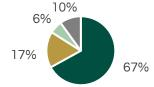
991



Student: Faculty Ratio

11:1





- White
- Hispanic / Latino
- African America
 - American Other

| Athletics | DI |
|--------------|----------|
| Greek Life | \ |
| Clubs/Orgs | 60 |
| Study Abroad | / |



60% Six-year Graduation Rate



46% Six-year
Pell Recipient
Graduation Rate



52%
Freshmen Retain
LIFE Scholarships

Leading Programs



Business Administration



Biology



Psychology

Insufficient Data Fewer than 5 Meeting Street Scholarship Recipients have chosen Presbyterian.

Average Semester Bill

(+) Tuition & Fees

(1) 1 4111011 0 1 0 0 0

(+) Housing & Food

(-) Scholarships/Grants

(-) Meeting Street Scholarship

Total Before Aid & MSSF

Insufficient Data

\$5,900

\$22,200

\$28,100



Southern Wesleyan University



Southern Wesleyan University is a private Christian university affiliated with the Wesleyan Church, which is a Methodist Christian denomination. It strives to be a Christian community of learners who recognize God as the source of all truth.



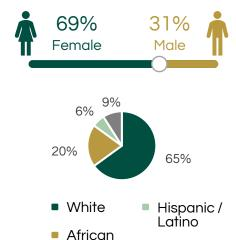
Undergraduates

1,043



Student: Faculty Ratio

13:1



| | Athletics | D2 |
|------|--------------|----------|
| | Greek Life | X |
| | Clubs/Orgs | 25 |
| (\$) | Study Abroad | / |



60% Six-year Graduation Rate



49% Six-year Pell Recipient Graduation Rate



American • Other

62%
Freshmen Retain
LIFE Scholarships

Leading Programs



Business Administration



Human Services



Teaching



Average Semester Bill

(+) Tuition & Fees

(+) Housing & Food

(-) Scholarships/Grants

(-) Meeting Street Scholarship

Total Before Aid & MSSF

Insufficient Data

\$13,900

\$5,000

\$18,900



ACADEMICS

Wofford College



Wofford College is a competitive private liberal arts college in Spartanburg. Nearly 90% of students who enroll in the college return for their sophomore year, and six months after graduating, 98% of students report a positive career outcome.



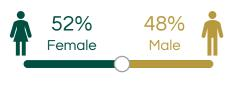
Undergraduates

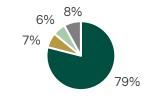
1,765



Student: Faculty Ratio

11:1





- White
- Hispanic / Latino
- African America
 - American Other

| Athletics | DI |
|--------------------|----------|
| Greek Life | ~ |
| Clubs/Orgs | 54 |
| \$ Study Abroad | / |



83% Six-year Graduation Rate



81% Six-year Pell Recipient Graduation Rate



69%
Freshmen Retain
LIFE Scholarships

Leading Programs



Biology



Finance



Accounting

000

13%

Scholarship Recipients Have Eligible Expenses Fully Covered

Average Semester Bill

(+) Tuition & Fees \$29,500

(+) Housing & Food \$8,500

(-) Scholarships/Grants (\$29,300)

(-) Meeting Street Scholarship (\$5,000)

Average Out-of-Pocket Cost \$3,700





1. Apply to the Scholarship

If you are a senior and have not applied, head to www.MeetingStreetScholarshipFund.org and fill out an application! It only takes a few minutes. As a reminder, the qualifications are:











Reside in one of 12 eligible counties

Graduate from a public high school

Earn SC LIFE Scholarship

Complete FAFSA & receive Pell Grant

Attend an eligible in-state college

2. Explore options

Take time to delve deeper into the institutions that interest you. Explore academic programs, talk to students or professors, or visit campuses to find the best fit for your personal and academic goals.

3. Reach out

Don't hesitate to reach out to the Meeting Street Scholarship Fund for guidance, support or additional information. Our team is here to help you.



info@meetingstreetscholarshipfund.org



@meetingstreetscholarshipfund



@meetingstreetscholarshipfund



@meetingstreetscholarship



Shila Bair
Program Director

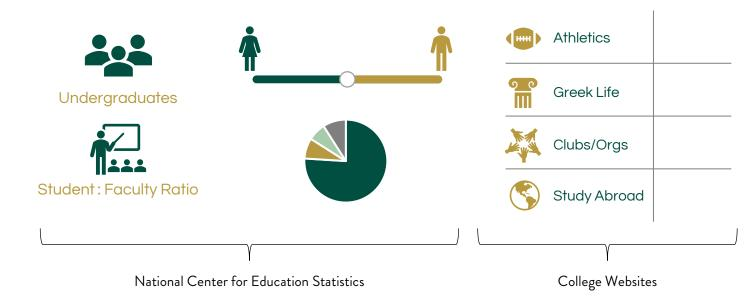


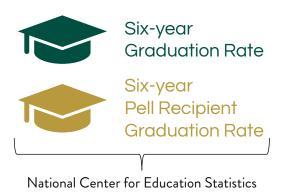
John Huber-MacNealy
Program Director

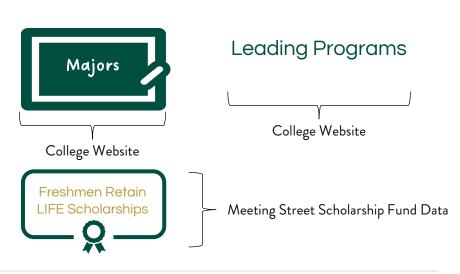


Annotations

All metrics represent the most up to date data.









Meeting Street Scholarship Fund Data



